

Enhanced ACAM Cybersecurity and Supply Chain Risk Management Plan

Certification Filing System User Guide

Last Modified: November 8, 2023

Confidential/For Internal USAC Use Only



Contents

About the	Enhanced ACAM Cybersecurity and Supply Chain Risk Management Plan Certification Filing	g System3
Get Starte	d	∠
Prepare	to Access the System	∠
User Roles	and Access to the Enhanced ACAM CSCRMP Certification System	∠
Access Det	tails for the Enhanced ACAM CSCRMP Certification System	∠
1.	Enhanced ACAM File Upload and History Screen Overview	S
File Nan	ning Convention for CSCRMP Upload:	10
2.	Enhanced ACAM Certification Screen Overview	10
3.	Enhanced ACAM Certification Confirmation Screen Overview	12
4.	Enhanced ACAM Certification Confirmation Email	12
Need Help	o? Contact Us!	1.3

Confidential/For Internal USAC Use Only



About the Enhanced Alternative Connect America Cost Model (Enhanced ACAM) Cybersecurity and Supply Chain Risk Management Plan Certification Filing System

Carriers participating in the Enhanced Alternative Connect America Cost Model (Enhanced ACAM) program must submit cybersecurity and supply chain risk management plans to USAC through the <u>E-file/Okta One Portal</u>.

The FCC requires Enhanced ACAM carriers to implement operational cybersecurity and supply chain risk management plans by Jan. 1, 2024, which is the start of the support term for the new fund, and to file and certify these plans with USAC by Jan. 2, 2024, or within 30 days of receiving PRA approval, whichever is later. USAC will withhold 25 percent of monthly support from any carrier that fails to submit and certify its plans by the deadline until the carrier comes into compliance with the mandate.

The program requires all participating carriers to implement and submit to USAC:

- A cybersecurity plan that reflects the latest version of the <u>Framework for Improving Critical Infrastructure Cybersecurity</u> published by the National Institute of Standards and Technology (NIST), part of the U.S. Department of Commerce, and an established set of cybersecurity best practices, such as the standards and controls set out in the in the Cybersecurity & Infrastructure Security Agency (CISA) <u>Cybersecurity Cross-sector Performance Goals and Objectives</u> or the Center for Internet Security <u>Critical Security Controls</u>
- A supply chain risk management plan that incorporates key practices discussed in <u>NISTIR</u> 8276, Key Practices in Cyber Supply Chain Risk Management: Observations from Industry and related <u>supply chain risk management guidance from NIST 800-161</u>

Enhanced ACAM carriers must submit updated plans to USAC within 30 days if they make substantive modifications, such as a change in scope, risk mitigation strategies or organizational structure, and must certify in their annual Form 481 filings that they have maintained their plans and submitted any modifications.



Get Started

Prepare to Access the System

- Use <u>Chrome</u> (recommended), <u>Firefox</u>, or Edge when completing the Enhanced ACAM CSCRMP certification.
 - Users may encounter compatibility issues if using newer versions of Internet Explorer.
- Do not use browser's back and forward buttons when navigating between screens. Use One Portal system navigation buttons.
- Users should first clear the browser's cache if experiencing any issues with the application during login.

User Roles and Access to the Enhanced ACAM CSCRMP Certification System

Users with Service Provider Agent (SPA), Service Provider User (SPU), or Service Provider Officer (SPO) entitlements can access the Enhanced ACAM CSCRMP Certification System.

SPA and SPU users can only upload Cybersecurity or Supply Chain Risk Management Plans. SPA and SPU access is limited to one screen to upload and view the submitted plans.

SPO users have access to all three screens where they can upload and view submitted plans, certify uploaded plans, and view the confirmation screen for the certified plans. Users will see the functionalities on screen based on their user roles.

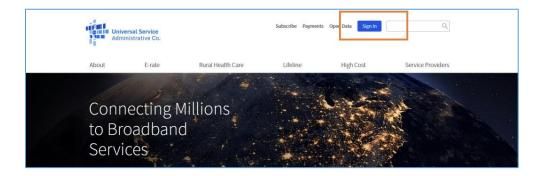
Users should request entitlements from the carrier's 498 Officer. Form 498 Officers and/or 498 General Contacts should contact USAC about missing entitlements.

Access Details for the Enhanced ACAM CSCRMP Certification System

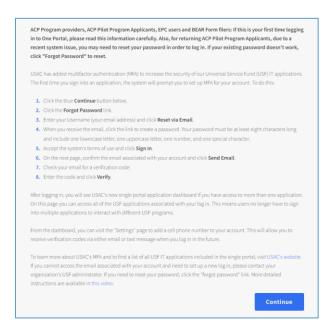
Once granted access, users can log in to the Enhanced ACAM CSCRMP Certification System and upload and/or certify the Cybersecurity or Supply Chain Risk Management plans. Follow the steps below to access the system.

• Visit USAC's website at <u>usac.org</u> and click the blue **Sign In** button in the upper right-hand corner of the homepage.





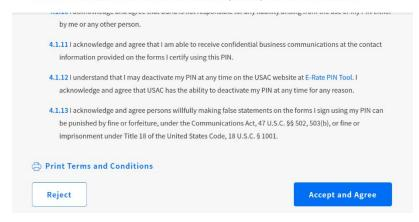
• First-time One Portal users will see a pop-up addressing EPC and BEAR Form filers. Click **Continue** to acknowledge.



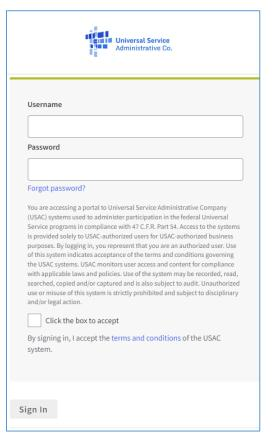
 The next screen outlines the terms and conditions for accessing and using USAC Online Services. Click **Accept and Agree** to advance to USAC's One Portal System. Users may print the Terms and Conditions or reject them.



TERMS & CONDITIONS FOR ACCESS TO AND USE OF UNIVERSAL SERVICE ADMINISTRATIVE COMPANY (USAC) ONLINE SERVICES

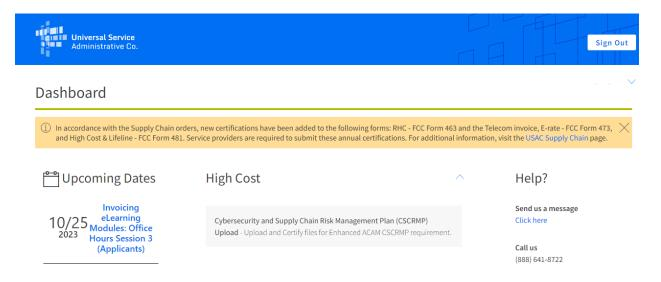


- Enter the username and password. Select the checkbox to accept the disclaimer. The **Sign**In button will only become available once this box is checked.
- Click **Sign In** to access One Portal.

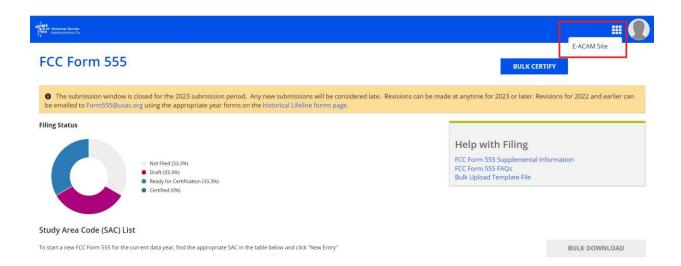




• Click on Cybersecurity and Supply Chain Risk Management Plan (CSCRMP) Upload under the High Cost header. Users may need to click the arrow next to **High Cost** to expand the section to see the CSCRMP system listed.

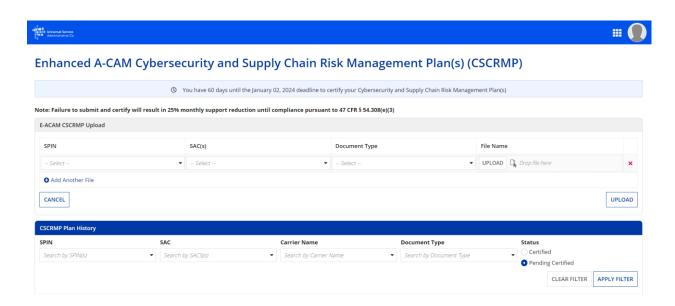


• Form 555 users only: After clicking **Cybersecurity and Supply Chain Risk Management Plan (CSCRMP) Upload**, users may land on the FCC Form 555 page. From there, users should click the navigation icon and select **Enhanced ACAM Site** to enter the Enhanced ACAM CSCRMP Certification System.





• The Enhanced ACAM Cybersecurity and Supply Chain Risk Management Plan(s) (CSCRMP) screen will be visible upon successful log-in.

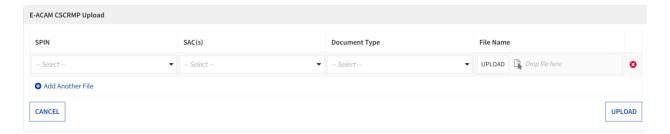




1. Enhanced ACAM File Upload and History Screen Overview

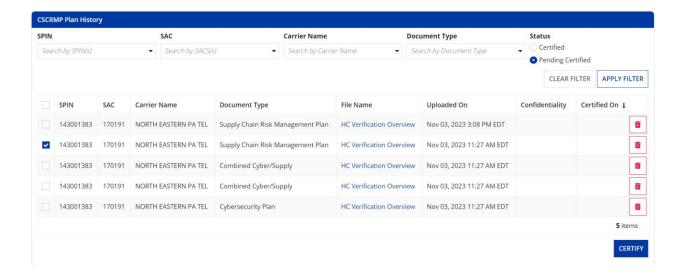
There are two sections on this screen.

- The first section is called **Enhanced ACAM CSCRMP Upload** and is used to upload files.
 This section has a total of four required fields:
 - o The **SPIN** dropdown field contains a list of 498 IDs to which the user has entitlements
 - The SAC(s) dropdown field contains a list of SAC(s) that corresponds to the SPIN displayed in the SPIN field
 - The **Document Type** field shows the plan type that users can select to upload. The three options are:
 - Cybersecurity Plan
 - Supply Chain Risk Management Plan
 - Combined Cyber/Supply
 - o The File Name field allows the user to select and upload plan files
 - The system only allows the following file types: PDF, xlsx, and xls
 - File sizes cannot exceed 20 MB



The second section is called CSCRMP Plan History and displays the upload and certification history. This section has a table with the following fields: SPIN, SAC, Carrier Name, Document Type, File Name, Uploaded On, Confidentiality, and Certified On. Users can filter and sort the records shown based on certain criteria. The following columns permit filters: SPIN, SAC, Carrier Name, Document Type, and Status.





Files uploaded in the Enhanced ACAM CSCRMP Upload section will appear in the **CSCRMP Plan History** section table with the Confidentiality and Certified On columns blank. Users can
download the file(s) by clicking the hyperlink in the File Name column. Users can delete submitted
plans by clicking the trash can icon in the last column. **SPO** users will see checkboxes in the first
column in the CSCRMP Plan History table The **CERTIFY** button will appear at the bottom once an **SPO** user selects the file(s) to certify by clicking the corresponding check box.

File Naming Convention for CSCRMP Upload:

When uploading a cybersecurity or supply chain risk management plan, carriers should use a description of document as the file name. For example, if Carrier X submits a cybersecurity plan, the file should be named "Carrier X Cybersecurity Plan." Should an existing plan need to be modified, carriers should use the same file name as the original submitted plan and add a version number. For example, if the original file name is "Carrier X Cybersecurity Plan" then the modified file should be named "Carrier X Cybersecurity Plan V2".

2. Enhanced ACAM Certification Screen Overview

The Certification screen is only available to **SPO** users and has two sections.

• The first section is called **Selected Records for Certification** and displays all the records selected to certify in the previous screen.

The section lists a table with six fields:

- The SPIN column shows the list of SPIN value(s) selected from the previous screen
- o The **SAC** column shows the list of SAC value(s) selected from the previous screen

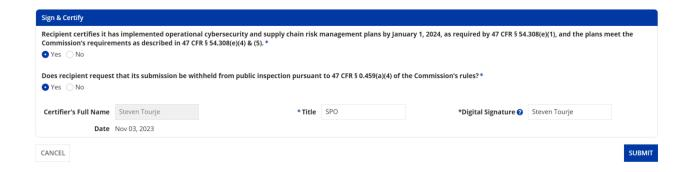


- The Carrier Name column shows the Eligible Telecommunication Carriers (ETCs) corresponding to the SACs selected from the previous screen
- The **Document Type** column shows the plan(s) type the user selected to upload from the previous screen.
- The File Name column shows the name of the uploaded file(s)
- The **Uploaded On** column shows the date the plan(s) were uploaded to the CSCRMP Plan History table in the previous screen

Enhanced A-CAM Cybersecurity and Supply Chain Risk Management Plan(s) (CSCRMP)



• The second section is called **Sign & Certify.** This section contains two responses that are required to submit the certification. The Certifier's Full Name and the Digital Signature must match to activate the **SUBMIT** button. Title is a required field.

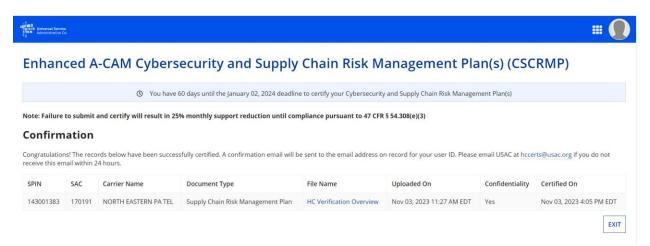




3. Enhanced ACAM Certification Confirmation Screen Overview

The Certification Confirmation screen is only available to **SPO** users and has one section containing the table of certified records. The table has eight fields:

- o The **SPIN** column shows the list of SPIN value(s) selected from the previous screen
- The **SAC** column shows the list of SAC value(s) selected from the previous screen
- The Carrier Name column shows the ETCs corresponding to the SACs selected from the previous screen
- o The **Document Type** column shows the plan(s) type selected for upload from the previous screen
- The File Name column shows the name of the uploaded file(s)
- The **Uploaded On** column shows the date the plan(s) were uploaded to the CSCRMP Plan History table in the previous screen
- The Confidentiality column shows the answer selected for the Confidentiality question on the Certification screen
- o The Certified On column shows the date the file(s) were certified



4. Enhanced ACAM Certification Confirmation Email

SPO users will receive a copy of the Certification Confirmation at the e-mail address associated with the User ID.



Need Help? Contact Us!